

Agenda – July 15, 2022

Time	Topic
8:00 - 8:15	Welcome and opening remarks
8:15 - 10:30	Transfer Revenue and Congestion Rent allocation
10:45 – 12:00	Transfer Revenue and Congestion Rent Sub-allocation



Page 2

Reminders and Opening Remarks

- This workshop is designed stimulate open dialogue and leverage different perspectives with a goal of designing solutions to outstanding EDAM design issues.
- This call is being recorded for informational and convenience purposes only. Any related transcriptions should not be reprinted without ISO permission.
- If you need technical assistance during the meeting, please send a chat to the event producer.
- Thank you for joining us, and we look forward to an engaging discussion.



Page 3

EDAM milestones

• April 28 EDAM straw proposal published Q2 May 25 - 26EDAM stakeholder meeting (in-person and virtual) June 16 Straw proposal comments due July 11-27 EDAM technical workshops August 11 Publication of revised straw proposal Q3 August 18/19 Stakeholder meeting (revised straw) September 9 Stakeholder comments (revised straw) · Week of Sept. 12 Publish draft tariff framework October 19 Publication of draft final proposal November 2-3 Stakeholder meeting (draft final) November 3 Publish draft tariff language Stakeholder comments (draft final and draft tariff) November 18 December 7 Publish final proposal (and separately draft BRS) December 14 Briefing to ISO Board and WEIM GB FERC filing (Q2), Implementation Activities (Fall 2023) 2023 **EDAM Go-Live** 2024







38,265,200

3,888,600

81.02

Topics Covered

- Transfer Revenue Refresher
- Transfer Revenue and Congestion Rent Allocation
- Transfer Revenue and Congestion Rent sub-allocation



Transfer Revenue Refresher

- Bucket 1, Bucket 2, and Bucket 3 transmission made available to the EDAM is eligible for transfer revenue allocation
- Transfer revenue is collected when a transfer constraint binds and creates energy, imbalance reserve, or reliability capacity price differences between two BAAs
- Congestion rent is collected when a internal constraint binds and creates energy price differences between two BAAs
- Participants to provide input/feedback on the ISO proposed transfer revenue and congestion rent allocation methodology
 - Allocate transfer revenue 50:50 at a between EDAM BAAs, or
 - Transfer revenue is allocated to an EDAM BAA at a transfer point depending upon where the transfer constraint binds
 - Congestion Rents of internal constraints such as intertie constraints (ITC/ISL) shall be allocated to the BAA in which the constraint is defined

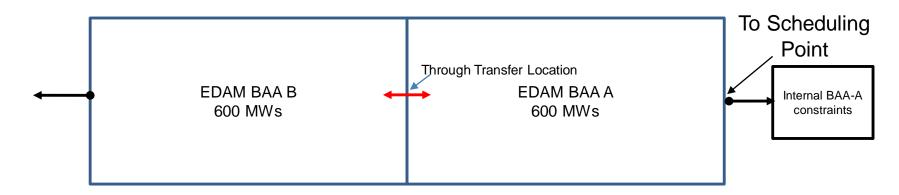


Transfer Revenue Discussion

- The ISO straw proposal made a distinction between the types of transfer location
 - Transfer Through: EDAM Entities provide transmission to an agreed upon transfer location between two scheduling points creating an internal intertie
 - Transfer Mixed: EDAM Entities provide transmission to an transfer location creating an internal intertie but also requires additional transmission to get a BAAs scheduling point
 - Transfer To: EDAM Entities provide transmission to an transfer location at BAA transfer point or scheduling point creating an internal intertie
- The next few slides will provide a refresher on the ISO original proposals distinction between transfer locations.
 - In addition, the examples will provide additional examples of the calculation of Transfer Revenue based upon these transfer location distinctions



Transmission "Through" Transfer Location



- EDAM Entities provide transmission to an agreed upon transfer location between two scheduling points creating an internal intertie (200 MW, 400 MW).
- EDAM Transfer does not compete with Non-EDAM intertie schedules from an external intertie.
- Transfer Revenue from binding transfer constraint associated with the internal intertie is distributed between EDAM BAA A and EDAM BAA B entity to transmission providers at default proration value of 50:50, respectively.



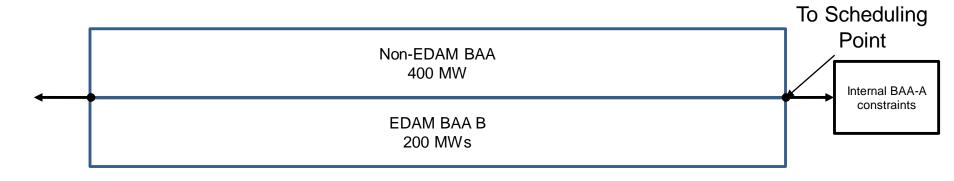
Transmission "Mixed" Transfer Location



- EDAM Entities provide transmission to an transfer location creating an internal intertie (200 MW, 400 MW) and requires additional BAA A transmission to BAA A scheduling point.
- EDAM Transfer competes with Non-EDAM intertie schedules from an external intertie.
- Transfer Revenue from binding transfer constraint associated with the internal intertie is distributed between EDAM BAA A and EDAM BAA B entity or transmission providers at default proration value of 50:50, respectively.



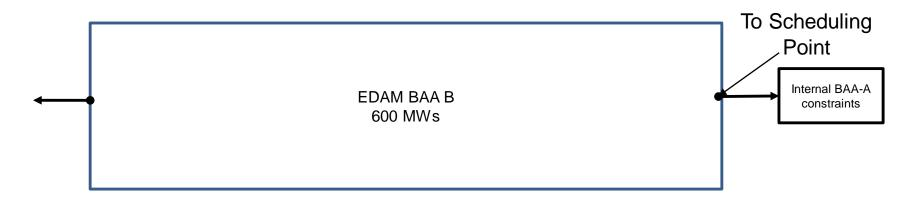
Transmission "To" Transfer Location



- EDAM Entities provide transmission to an transfer location at BAA A scheduling point creating an internal intertie (200 MW, 400 MW).
- EDAM Transfer competes with Non-EDAM intertie schedules at that BAA A scheduling point from an external intertie.
- Transfer Revenue from binding transfer constraint associated with the internal intertie is distributed between EDAM BAA B receives 100% transfer revenue EDAM BAA A 100% internal constraint revenue.



Transmission "To" Transfer Location



- EDAM Entities provide transmission to an transfer location at EDAM BAA A scheduling point creating an internal intertie (600 MW).
- EDAM Transfer does not compete with Non-EDAM intertie schedules from an external intertie.
- Transfer Revenue from binding transfer constraint associated with the internal intertie is distributed between EDAM BAA B 100% of EDAM transfer revenue and EDAM BAA A receives 100% of internal EDAM BAA A constraint revenue.



Stakeholder Comments

 Stakeholder comments focused on two areas of the Transfer Revenue proposal:

1. Transfer Revenue and Congestion Rent allocation

Sub-allocation of Transfer Revenues by the EDAM BAA and transparency







247,000

38,265,200

3,888,600

183,19

Comments on Transfer Revenue and Congestion Rent Allocation

- Majority advocate for Transfer Revenue and Congestion Rent allocation to EDAM BAAs consistent across transfer location.
 - Transfer Revenue should be shared (50/50) between the two BAA
 - Congestion Rent from internal constraint should be allocated to the BAA in which constraint resides
- Some participants request the opportunity to review more examples before formulating an opinion
- A few participants support the current EDAM Transfer revenue proposal

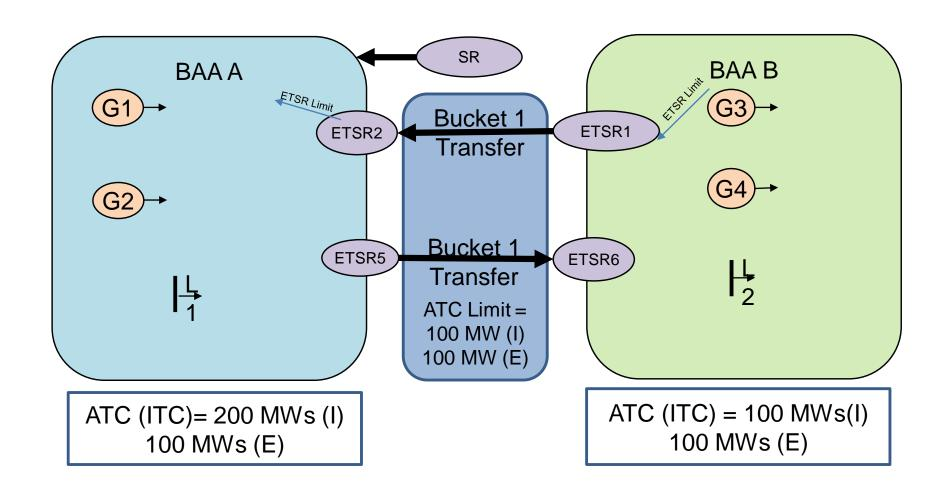


Difference between Transfer Revenue and Congestion Rent Allocation

- Transfer revenue is collected when a <u>transfer</u> constraint binds and creates energy, imbalance reserve, or reliability capacity price differences between two BAAs
- Congestion rent is collected when a <u>internal</u> constraint binds and creates energy price differences between two BAAs
 - This includes intertie scheduling limit



Transfer Revenue Bucket 1 example





EDAM BID Data

Resource	Pmax	Energy MW	Energy \$	IRU MW	IRU\$
SR		200			
G1	600	600	\$60	100	\$5
G2	500	500	\$40	100	\$4
L1	1000	800		100*	
G3	500	500	\$20	100	\$3
G4	500	500	\$30	100	\$2
L2	700	550		100*	
ETSR1-2	100				
ETSR5-6	100				

^{*}IRU Requirement of 100 MWs

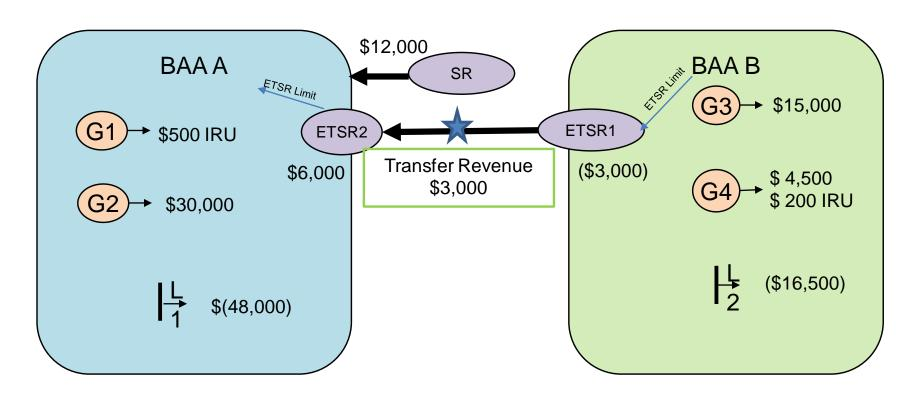


Integrated Forward Market Solution

Resource	Energy MW	Energy \$	IRU MW	IRU\$
SR	200	\$60		
G1			100	\$5
G2	500	\$60		
L1	800			
G3	500	\$30		
G4	150	\$30	100	\$2
L2	550	\$30		
ETSR1-2	100			
ETSR5-6				



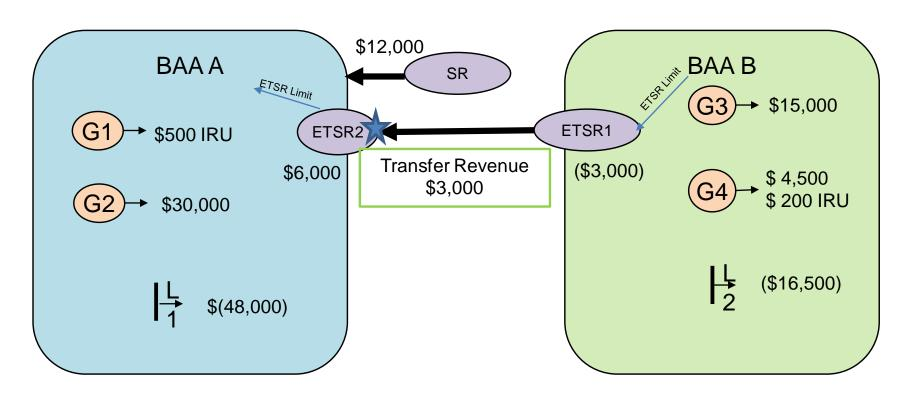
Transfer "Through" Transfer Revenue Distribution



- Transfer location at the midpoint of the EDAM BAAs
- Transfer Revenue split between the two BAAs equally (\$1,500)



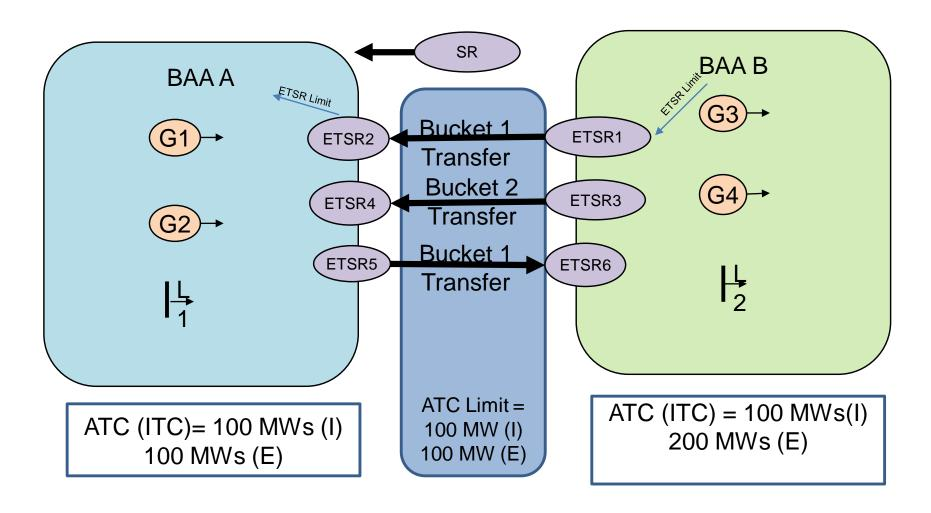
Transfer "To" Transfer Revenue Distribution



- Transfer location at the transfer point/scheduling point of BAA A.
- Transfer Revenue split paid to BAA B @ \$3,000 and BAA A @ \$0



Transfer Revenue Bucket 2 example





EDAM BID Data

Resource	Pmax	Energy MW	Energy \$	IRU MW	IRU\$
SR		200	PT		
G1	600	600	\$60	100	\$5
G2	500	500	\$40	100	\$4
L1	1000	800 (75 TR)		100*	
G3	500	500	\$20	100	\$3
G4	500	500 (75 TR)	\$30	100	\$2
L2	700	550		100*	
ETSR1-2	100				
ETSR3-4	100	75 (TR)			
ETSR5-6	100				

^{*}IRU Requirement of 100 MWs



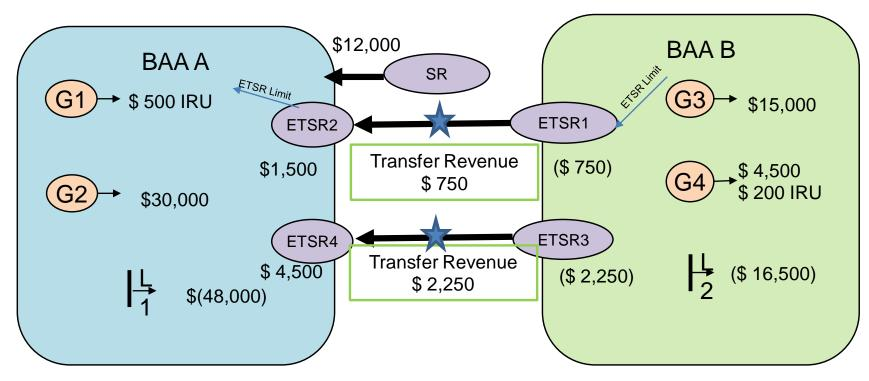
Integrated Forward Market Solution

Resource	Energy MW	Energy \$	IRU MW	IRU \$
SR	200	\$60		
G1	0		100	\$5
G2	500	\$60		
L1	800			
G3	500	\$30		
G4	150	\$30	100	\$2
L2	550	\$30		
ETSR1-2	25			
ETSR3-4	75 TR			
ETSR5-6				

^{*}IRU Requirement of 100 MWs



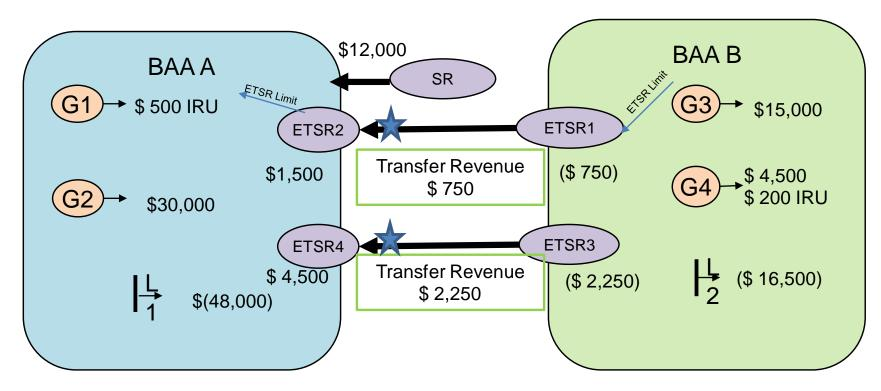
Transfer "Through" Bucket 2 Transfer Revenue Distribution



- Transfer location at the midpoint of the EDAM BAAs
- Transfer Revenue split between the two BAAs equally (\$1,500)



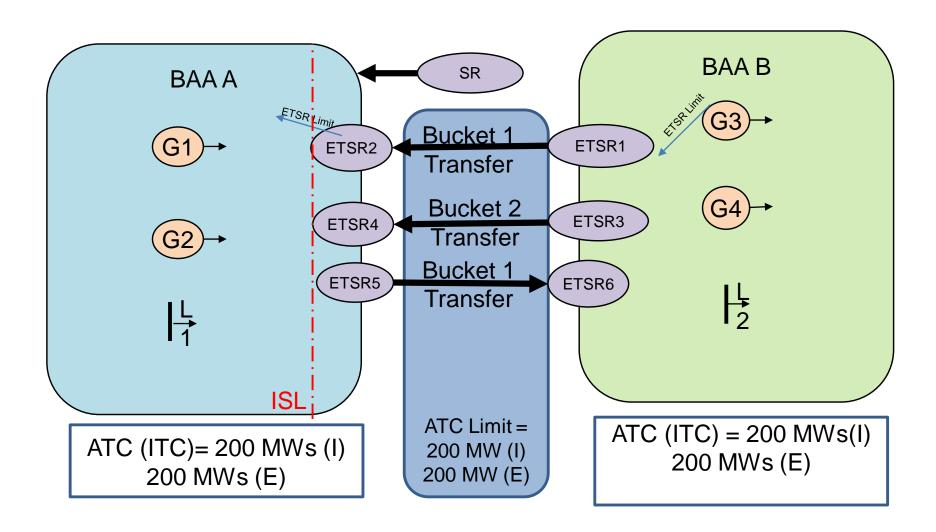
Transfer "To" Bucket 2 Transfer Revenue Distribution



- Transfer location at the transfer point/scheduling point of BAA A.
- Transfer Revenue split paid to BAA B @ \$3,000 and BAA A @ \$0



ISL Binding Transfer Revenue example





EDAM BID Data

Resource	Pmax	Energy MW	Energy \$	IRU MW	IRU\$
SR		200	\$50		
G1	600	600	\$60	100	\$5
G2	500	500	\$40	100	\$4
L1	1000	800 (75 TR)		100*	
G3	500	500	\$20	100	\$3
G4	500	500 (75 TR)	\$30	100	\$2
L2	700	550		100*	
ETSR1-2	100				
ETSR3-4	100	75 (TR)			
ETSR5-6	100				
ISL	300				

^{*}IRU Requirement of 100 MWs



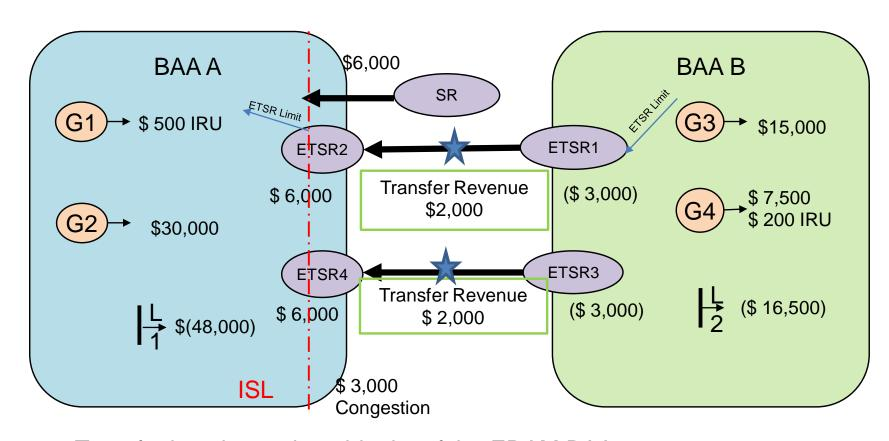
Integrated Forward Market Solution

Resource	Energy MW	Energy \$	IRU MW	IRU \$
SR	100	\$60		
G1	0		100	\$5
G2	500	\$60		
L1	800			
G3	500	\$30		
G4	250	\$30	100	\$2
L2	550	\$30		
ETSR1-2	100			
ETSR3-4	100			
ETSR5-6				
ISL		\$10*		

^{*\$10} is the shadow cost of Binding ISL



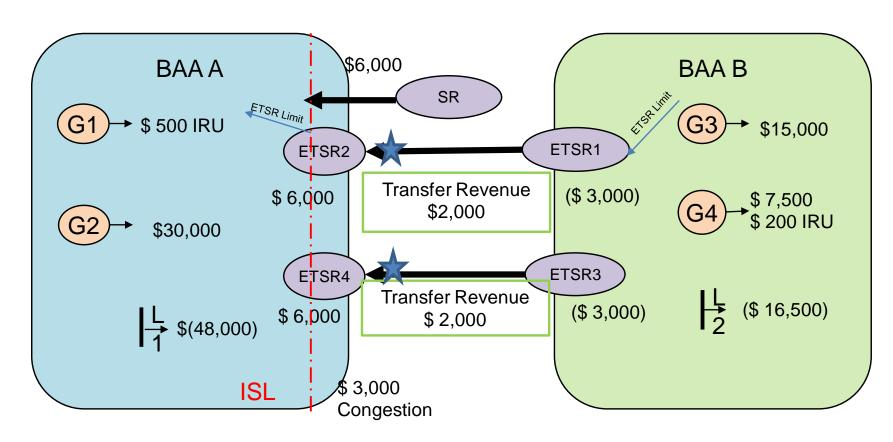
Transfer "Mixed" Intertie Scheduling Limit Binds



- Transfer location at the midpoint of the EDAM BAAs
- Transfer Revenue split between the two BAAs equally (\$2,000)
- Congestion Rent allocated to BAA A (\$3,000)



Transfer "To" Intertie Scheduling Limit Binds



- Transfer location at the scheduling point of BAA A.
- Transfer Revenue split paid to BAA B @ \$4,000 and BAA A @ \$0
- Congestion Rent allocated to BAA A (\$3,000)



Transfer Revenue Discussion

- Vast majority of comments advocate for Transfer Revenue and Congestion Rent allocation to EDAM BAAs consistent across transfer location.
 - Transfer Revenue should be shared (50/50) between the two BAA
 - Congestion Rent from internal constraint should be allocated to the BAA in which constraint resides
- Should EDAM proposal adopt this position, or
 - If we adopt this position, the Transfer Revenue in all the examples would be split 50/50
- Should the EDAM proposal maintain the distinction on the treatment of Transfer Revenue







247,000 38,265,200

3,888,600

81,02





Comment on BAA Transfer Revenue and Congestion rent sub-allocation

- Stakeholders were divided
 - Some participants were supportive of allocating all the Transfer Revenue to the EDAM Entity. EDAM Entity would sub-allocate to customers based upon OATT provisions
 - Some participants believe the ISO should consider sub-allocating [transfer revenue] directly with the Transmission Customer



Transfer Revenue Sub-Allocation Refresher

- The Draft Straw Proposal recommends that the ISO allocate the Transfer revenue and congestion rent cost/revenues to the EDAM BAA
 - The transfer revenue should be allocated to transmission customer based upon the OATT
 - Creates consistent across EDAM and WEIL settlements
 - EDAM BAA has a higher visibility to Transmission Customer rights including sales
 - EDAM BAA can ensure the transmission customer is paid accordingly



Transfer Revenue Sub-allocation discussion

- Based upon stakeholder comments, this portion of the technical workshop should focus
 - Who should sub-allocate the Transfer Revenue to Transmission
 Customers for use of their transmission
 - Should the revenue be allocated to EDAM BAA for sub-allocation based upon OATT, or
 - Should ISO sub-allocate directly to Transmission Customer
- Should Transfer Revenue of market optimized unscheduled transmission be allocated to EDAM BAA or Transmission Customer
- Should congestion rents be allocated to EDAM BAA or directly suballocated to Transmission Customers or measured demand
 - CAISO congestion rents are allocated to CRRs first and then measured demand



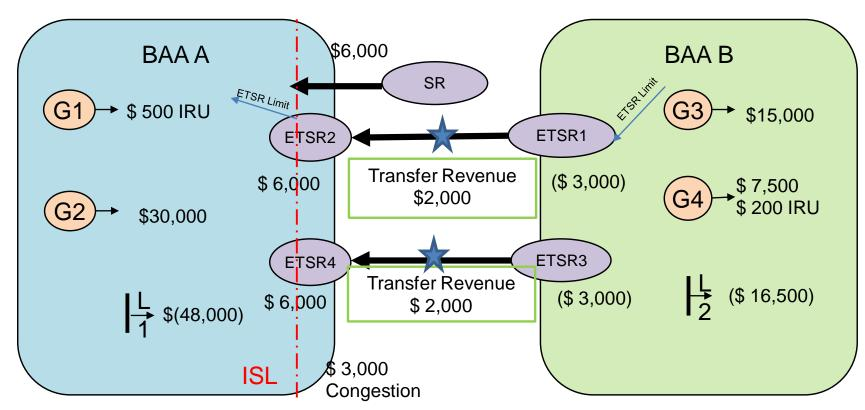
Integrated Forward Market Solution

Resource	Energy MW	Energy \$	IRU MW	IRU \$
SR	100	\$60		
G1	0		100	\$5
G2	500	\$60		
L1	800			
G3	500	\$30		
G4	250	\$30	100	\$2
L2	550	\$30		
ETSR1-2	100			
ETSR3-4	100			
ETSR5-6				
ISL		\$10*		

^{*\$10} is the shadow cost of Binding ISL



Intertie Scheduling Limit Binds



- Who should receive the ETSR3-4 Transfer Revenue allocation?
 - ESTR3-4 has 75 MWs self-scheduled by transmission customer and 25 MWs optimized by the market
- Who should receive the congestion rents allocation?





California ISO

July 2022 EDAM Workshop Schedule

Date/Time	Format	Focus
July 26, 2022 (9 a.m. – 5 p.m. Mountain Time)	In-person and virtual Salt Lake City, UT	(1) Confidence in transfers(2) GHG accounting(3) Day-Ahead RSE and transmission(recap/review from prior workshops)
July 27, 2022 (9 a.m. – 12 p.m. Mountain Time)	In-person and virtual Salt Lake City, UT	GHG accounting





- The ISO is pleased to be hosting the Stakeholder Symposium inperson at the Safe Credit Union Convention Center in downtown Sacramento on Nov. 9 – 10, 2022
- Register on the Stakeholder Symposium page at: https://californiaiso.swoogo.com/2022StakeholderSymposium
- Please direct questions to <u>symposiumreg@caiso.com</u>

